THE EFFECT OF REAGENTS AND IODINE CONCENTRATION ON SAGO STARCH ACETYLATION AND IN VITRO DIGESTIBILITY

by Aning Ayucitra

Submission date: 17-Jan-2024 05:57AM (UTC+0700) Submission ID: 2272158256 File name: ration_on_sago_starch_acetylation_and_in_vitro_digestibility.pdf (836.54K) Word count: 3923 Character count: 20989



THE EFFECT OF REAGENTS AND IODINE CONCENTRATION ON SAGO STARCH ACETYLATION AND IN VITRO DIGESTIBILITY

Felycia Edi Soetaredjo[†] and Aning Ayucitra

ABSTRACT

Starch is the major carbohydrate in a normal diet. Acetic anhydride and acetic acid were used to modify sago starch. The solvent free acetylation was conducted using the process of microwave radiation heating. Iodine served as a catalyst and had a greater influence on the degree of substitution (DS) of sago starch acetate than did the8 acetylation reagents. As the DS increased, the thermal properties (AH_c and Tp) of sago starch acetate significantly reduce. Scanning electron micrographs confirmed that the alteration of the initial morphology of sago starch became more evident as DS increased. *In vitro* digestion studies showed that acetylation increased the degree of resistant starch. Acetylation using acetic acid and low concentrations of iodine produced low DS of starch acetate, which is safe for food ingredients.

KEYWORDS: Sago Starch Acetate, Degree Of Substitution, Thermal Properties, Surface Morphology, In Vitro Digestion.

INTRODUCTION

A few palms can effectively be used as a main starch staple (e.g. the sago palm, Metroxylon spp.). Sago is native to Indonesia and it is believed that sago is from the region around Sentani lake, Jayapura, Papua [1]. The greatest number of sago plantations are in Papua (1.2 million ha) and Papua New Guinea (1.0 million ha), and comprises about 90% of the total sago in the world. Sago palm contains a large amount of starch in its trunk; and has a yield that is greater than that of paddy rice [2]. Sago is an annual crop, and it produces about 25 tons of dry starch/ha/year [1]. Sago palm is environmentally friendly since it survives in swampy, acidic peat; submerged and saline soils. It is also immune to floods, draught, fire and strong winds. Starch is the most significant contributor to total dietary carbohydrate (often 70-80% of the dietary carbohydrate). Starch can be structurally modified by chemical reaction to enhance its nutritional properties (e.g. increasing resistance starch (RS)). RS has functional properties similar to fermentable dietary fiber [3, 4]. In the colon, it increases fecal bulk, lowers colonic pH and the portion fermented by the intestinal microorganism produces a range of short chain fatty acids, especially butyrate, which is useful in reducing the risk of bowel cancer. Starch modification is commonly performed using genetic, physical and chemical techniques [5]. Genetic modification of plants can yield novel starches with certain properties similar to postharvest modified starch [6-8]. Physical modification of starch is primarily heatmoisture treatments. The critical parameters that need to be controlled are the starch to moisture ratio, temperature and heating time [9]. Chemical modification involves hydroxyl group oxidation, crosslinking, stabilization and depolymerization [10]. Certain chemical reactions such as esterification, etherification or oxidation can also be used to significantly alter starch properties.

Esterification stabilizes starch by reducing the number of hydroxyl groups and decreasing the reassociation of the molecule; consequently retrogradation is slowed down and the stability of starch at low temperature increases. The reactivity of reagent is crucial to obtain certain substitution levels. Esterification can be performed using acetic, succinic anhydride, mixture between acetic and adipic acids, 1octenylsuccinic anhydride, phosphoryl chloride, sodium tripolyphosphate, trimetaphosphate, sodium or monosodium orthophosphate [10]. The most popular technique used in esterification is acetylation via acetic anhydride. This produces a high degree of substitution (DS) of hydroxyl groups[11-21]. Acetic acid is the reagent of choice for a low degree of substitution of starch acetate, and it is safer for foodstuffs than acetic anhydride [22]. Acetylation is obtained by treating starch slurry with acetylated reagent at specific pH values. This process needs large amounts of water to maintain pH, is time consuming and yields large amounts of wastewater. A straightforward solvent-free method that requires less water and time involves the use of microwave radiation as the energy source [16, 19, 23-25]. In solvent-free acetylation, iodine is typically used as a catalyst. The effect of acetylating agent and reaction time in the solvent-free acetylation has already been studied for corn starch [16, 23], potato starch [4, 19], sago starch [26] and cellulose [24, 27, 28].

Department of Chemical Engineering, Faculty of Engineering, Widya Mandala Surabaya Catholic University, Jalan Kalijudan 37 Surabaya 60114, INDONESIA

FS J Engg Res | 2012 | Vol 1 | No 1

The effect of iodine as a catalyst on DS was shown to be significant for corn starch and cellulose [28, 29]. We are unaware of studies that investigate the effect of acetylation reagents and iodine concentration on the DS and *in vitro* digestion of sago starch acetate. This study, therefore, investigates the effect of acetylation reagents and iodine concentration on DS, thermal properties, surface morphology and *in vitro* digestion of sago starch acetate.

MATERIALS AND METHODS

Materials

Sago pith at the *plawei* growth stage (estimated age 10 years) from Manokwari, West Papua was sun dried then crushed into powder. Before starch isolation, a number of characteristics were measured (e.g. protein content [30] and proximate analysis [31]). The proximate analyses of sago pith included moisture, ash, and fixed carbon, which were 4.5%, 0.32%, and 84.20%, respectively. The amount of crude protein and total starch in sago pith were 0.62% and 75.88%. Acetic acid (\geq 99%) and acetic anhydride (\geq 98%) were analytical grade from Sigma-Aldrich (St. Louis, USA). Sodium thiosulfate, ethanol, iodine, and potassium hydroxide were analytical grade supplied by Merck (Darmstadt, Germany). Hydrochloric acid was obtained from Fluka (Steinheim, Germany).

Starch isolation and acetylation

Sago starch was obtained by soaking sago pith in water for 6 hours with a ratio of solid to water of 1:5. The mixture was then filtered, and the filtrate 3 as centrifuged at 1000 g for 20 min to obtain sago starch. Sago starch was dried in a vacuum oven (Lab-Line Duo-Vac Oven, Lab-Line Instrument Inc., Melrose Park, ILL, USA) at 60°C for 3h. Before the acetylation process, sago starch was dried in an oven (Memmert GmbH, Germany) and its MC then measured at 3.4 %. A detailed procedure of starch acetate synthesis and degree of substitution determination has been previously described [26]. Constant variables considered in this experiment were reaction temperature (100°C), medium stirring (equipment setting), microwave power (100 W), the mole ratio of starch to acetylation agent (1:4) and reaction time (10 min). Two variables, the tio of acetic anhydride to ace<mark>ic</mark> acid and iodine concentration were kept at two levels, high level (+1) and lower levels (-1) as listed in Table 1. An analysis of variable interaction based on 1 vo-level full factorial design of experiment (DOE) was calculated by variance (ANOVA) technique using Minitab 16 software.

Thermal properties analysis

Thermal properties of sago starch acetate were analyzed using a differential scanning calorimetry (DSC Jade, Perkin Elmer). Samples of sago starch acetate (3.5 mg) and distilled water (70%) were μ 8 in 40- μ L aluminum pans (TA Instruments, USA). The samples were sealed and allowed to stand for 1 h at room temperature before heating in the DSC. Sample pans were heated from 25 to 100°C at 10°C/min. The calibration of DSC was performed indium and an empty aluminum pa 4 as the reference. Thermal stability was studied using a Perkin Elmer Diamond TG/DTA Instrument (Perkin Elmer, Japan). In order to determine the

decomposition temperatu 10 sago starch acetate (± 6 mg) was placed on a platinum pan and heated from 30 to 950°C at a heating rate of 10°C/min. Air flow through the system was at 20 mL/min and atmospheric pressure, during the entire measurements.

Scanning electron microscopy analysis

The scanning electron micrographs of native and sago starch acetate were taken with a Cambridge scanning electron microscope (S-360) at an accelerating voltage of 20 kV 45 ranules of native starch and sago starch acetate were sprinkled onto a double-sided tape attached to a stub and then coated with gold.

In vitro study

To study the effect of DS on susceptibility of sago starch acetate to pancreatic amylase (starch digestibility, SD), a number of trials were carried of in vitro [32]. Sago starch acetate was incubated with 1000 units of c-amylase for 16 h at 37°C. Total starch (TS) was analyzed enzymatically using amyloglucosidase from *A. niger* (Sigma) [33-36]. Sago starch acetate (25 mg) was dispersed in 6 ml of 2 M potassium hydroxide solution and shaken vigorously for 30 min at room temperature. 60 μ l of amyloglucosidase was added to the solubilized starch. Glucose 6 ncentration in the supernatant was determined using a glucose oxidase-peroxidase kit (Sigma). Resistant starch was calculated as the difference between TS and SD.

RESULTS AND DISCUSSION

Starch isolation and acetylation

The isolation of starch from sago pith yielded 78.5%, and the moisture content was 11.2%. The results of amylose and amylopectin analysis of sago starch were 23.9% and 76.1%, respectively.

Table 1. Two variables considered for Design of Experiment (DOE)

Parameters	Low level (-1)	High level (+1)
Mole ratio of acetic anhydrate to acetic acid (A)	1:0	0:1
Iodine catalyst (%mole of starch) (B)	0.15	5

Table 2. The effect of two level variables on the DS

Standard Run	Α	В	DS
7	-	+	1.185
8	+	+	0.587
4	+	+	0.543
5	-	-	0.177
3	-	+	1.190
6	+	-	0.018
2	+	-	0.014
1	-	-	0.158

Table 3. Statistical analysis results

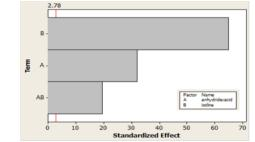
Factors/	Effect	Coef	SE Coef	Т	Р
Interactions					
Constant		0.4840	0.006044	80.08	0.000
A	-0.3870	-0.1935	0.006044	-32.01	0.000
В	0.7845	0.3922	0.006044	64.90	0.000
A*B	-0.2355	-0.1177	0.006044	-19.48	0.000
S = 0.0170953					
R-Sq = 99.93%					
R-Sq (adj) = 99	.88%				

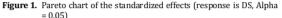
Table 4. The effect of DS on the thermal properties

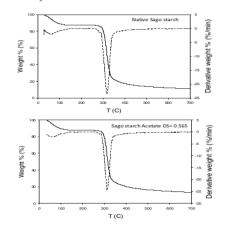
Sample	Gelatinisation		
	ΔH_{G} [J/g]	$T_o [^{\circ}C]$	T_p [[°C]
Native	16.3	69.1	72.6
DS 0.016	15.2	65.6	70.1
DS 0.168	12.7	58.1	67.3
DS 0.565	11.5	53.3	60.8
DS 1.188	10.1	50.7	57.1

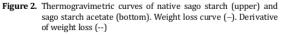
FS J Engg Res | 2012 | Vol 1 | No 1


Starch	TS (%DM)	SD (%DM)	RS (%DM)	
Native	78.70 ± 0.07	67.81 ± 0.57	10.89	
DS 0.014	78.86 ± 0.11	66.85 ± 0.85	12.01	
DS 0.018	79.05 ± 0.08	66.70 ± 0.41	12.35	
DS 0.158	79.52 ± 0.15	63.15 ± 1.30	16.37	














Figure 3.Scanning electron micrograph of native and sago starch acetate

28

www.fonscientia.com/journals/jenggres

The moisture content of sago starch from Manokwari, West Papua was found to be similar to sago starch from Serawak, Malaysia, likewise the amylose and amylopectin content [2,37]. Sago starch acetate was synthesized using a facile preparation method with acetic anhydride and acetic acid as acetylation reagent and iodine as catalyst. This method saves considerable time when compared to the conventional method (± 6 h) because it used microwaves as the heating source. The result of DS from the matrix of two variables of two levels full factorial DOE is in Table 2, and the result of statistical analysis is in Table 3. The lowest DS was 0.014 that was obtained using only acetic acid as acetylation reagent and a low concentration of catalyst; whereas the highest DS was 1.190 and obtained when using only acetic anhydride as acetylation reagent and high concentration of iodine catalyst. The influence of catalyst concentration on DS is more significant than the ratio of acetic anhydride to acetic acid (Figure 1.). For the same ratio of acetylation reagent, higher concentrations of iodine gave higher D9 Starch can be regarded as a polyalcohol; therefore, iodine serving as Lewis acid catalyst activat 9 the carbonyl carbon of the acetylation reagent to make it more reactive in the absence of a solvent [38]. The mechanism has been reported by Biswas et al.[24] and Li et al.[38] iodine facilitates the initial step for the reaction of acetic anhydride with hydroxyl group. The interaction of both variables has less effect compared to the independent variable on the determination of DS.

Thermal properties

Figure 2 shows the thermal decomposition profile of native sago starch and starch acetate. The first thermal decomposition is dehydration, and occurs in the temperature interval of 50 - 120°C for free moisture and 120 - 210°C for bound water. The decomposition of native sago starch and sago starch acetate occurs in the same temperature interval of 210 -550°C; hove the major decomposition of sago starch acetate (310.02°C) occurs at lower temperature compared to native sago starch (316.02°C). This result is similar to that of corn starch acetate [16]. Substitution of hydroxyl groups by acetyl group causes the rupture of the amylopectin double helices, consequently the decomposition temperature become lower [39]. Thermal studies of gelatinization of sago starch acetate revealed that acetylation reduced T_{o} (the mean onset temperature) and T_p (the peak temperature) (Table 4). The peak temperature of gelatinization of native sago starch is slightly higher compared to commercial sago starch, as analyzed by Ahmad et al[2]. Sago starch acetate with higher DS reduced in the enthalpy of gelatinization as also observed for other sources of starches [39]. This phenomenon is due to the incorporation of the ester group into a starch molecule which increases the free volume inside the chain and reduces the tension provoked by the intermolecular hydrogen bond [16].

Scanning electron microscopy

The scanning electron micrographs of native sago starch and sago starch acetate are shown in Figure 3. Native sago starch has an irregular oval shape, and there is no significant difference between native and commercial sago starch. The diameter of sago granules is in the range of 20-40 µm [2]. Figure 3 shows the effect of DS on the starch granule surface, and it is shown that the effect of acetylation in the absence of a solvent significantly influences the surface morphology [29, 39]. Using acetic anhydride as an acetylation reagent and increasing the iodine concentration caused the DS increase from 0.158 to 1.185, while using acetic acid as acetvlation reagent causes the DS increase from 0.014 to 0.0.587. The influence of iodine as a catalyst on the surface morphology of starch after acetylation is more significant compared to those of acetylation reagent. Iodine serves as a Lewis acid and acts as an oxidizing agent and the action of acid could cause an exo-corrosion all over the starch granule surf 2 [29, 40]. Other authors explained that acid can provoke exfoliation on the surface of the starch granule and the effect of an oxidizing agent causes the surface of starch become rougher [41, 42].

In vitro starch digestibility

Acetylated starches are also called resistant starches (RS) since they do not undergo complete saccharification. They can reach the large intestine and become a source of carbon to microflora colonizing it. This type is suitable for diabetics since it is only slowly digested and the blood sugar level remains stable. The maximum DS allowed by FAO/WHO for food products is 0.1 (the maximum acetyl content is 2.5%) [10,43]. The utilization of acetic acid and low concentration of iodine produces low DS of starch acetate. Acetic acid is a safe reagent for food products compared

FS J Engg Res | 2012 | Vol 1 | No 1

to the other acetylation agents [22]. The observations in the present study suggest that acetylation of sago starch increases RS (Table 5) due to the alteration in the structure during an acetylation reaction. Crystallinity in native starch is mainly responsible for resistance 7 enzyme hydrolysis, therefore, when crystalline regions are decreased as a result of chemical modification, the hydrolysis of native starch increased. However, chemically modified starch shows the opposite. The hydroxyl group of glucose substituted by carboxymethyl group could possibly hinder the proper positioning of the substrate into the active site of α -amylase and also effectively restrict enzyme attack on adjacent glycosidic bonds of unsubstituted glucose residues [4].

CONCLUSION

In the acetylation of sago starch from sago pith, iodine concentration as catalyst more significantly affects DS, thermal properties, surface morphology and *in vitro* digestion compared to the acetylating agent. High concentration of iodine and acetic anhydride as the acetylating agents result on high DS, lower thermal properties, porous surface and higher RS. For food products, low concentration of iodine and acetic acid as acetylating agent produce a form sago starch acetate that fulfill the requirements for a safe food as stated by FAO/WHO.

ACKNOWLEDGMENTS

This work was supported by the Directorate General of Higher Educa 1, Indonesia Ministry of Education through Competitive Grant 2012. The authors thank to Dr. David S. Barkley from N. Simonson & company for assistance in language editing.

REFERENCES

- Indonesia BPBP. Tanaman sgu sebagai sumber energi alternatif. Warta Penelitian dan Pengembangan Pertanian. 2007;29:3-4.
- [2] Ahmad FB, Williams PA, Doublier J-L, Durand S, Buleon A. Physicochemical characterisation of sago starch. Carbohydrate Polymers. 1999;38:361-70.
- [3] Noda T, Takigawa S, Matsuura-Endo C, Suzuki T, Hashimoto N, Kotterachchi NS, et al. Factors affecting the digestibility of raw and gelatinized potato starches. Food Chemistry. 2008;110:465-70.
- [4] Liu J, Ming J, Li W, Zhao G. Synthesis, characterisation and *in vitro* digestibility of carboxymethyl potato starch rapidly prepared with microwave-assistance. Food Chemistry. 2012;133:1196-205.
- [5] BeMiller JN. Starch Modification: Challenges and Prospects. Starch/Starke. 1997;49:127-31.
- [6] Jobling S. Improving starch for food and industrial applications. Current Opinion in Plant Biology. 2004;7:210-8.
- [7] Slattery CJ, Kavakli IH, Okita TW. Engineering starch for increased quantity and quality. Trends in Plant Science. 2000;5:291-8.
 [8] Visser EGE Lacobsen E. Towards modifying plants for altered
- [8] Visser EGF, Jacobsen E. Towards modifying plants for altered starch content and composition. TIBTECH. **1993**;11:63-8.
 [9] Tester RF, Debon SJ. Annealing of starch - a review. International
- Journal of Biological Macromolecules. 2000;27:1-12.
- [10] BeMiller JN. Modified starches. In: Caballero B, editor. Encyclopedia of food sciences and nutrition. Second ed: Elsevier Science Ltd; 2003. p. 5576.
- [11] Adebajo MO, Frost RL, Kloprogge JT, Kokot S. Raman spectroscopic investigation of acetylation of raw cotton. Spectrochimica Acta Part A. 2006;64:448-53.
- [12] Adebowale KO, Afolabi TA, Olu-Owolabi B. Functional, physicochemical and retrogradation properties of sword bean (*Canavalia gladiata*) acetylated and oxidized starches. Carbohydrate Polymers. 2006;65:93-101.
- [13] Bello-Perez LA, Ágama-Acevedo E, Zamudio-Flores PB, Mendez-Montealvo G, Rodriguez-Ambriz SL. Effect of low and high acetylation degree in the morphological, physicochemical and structural characteristics of barley starch. Food Science and Technology. 2010;43:1434-40.
- [14] Chen L, Li X, Guo S. Acetylated starch-based biodegradable materials with potential biomedical applications as drug delivery systems. Current Applied Physics. 2007;7S1:e90-e3.
- [15] Chi H, Xu K, Wu X, Chen Q, Xue D, Song C, et al. Effect of acetylation on the properties of corn starch. Food Chemistry. 2008:106:923-8.
- [16] Diop CIK, Li HL, Xie BJ, Shi J. Effect of acetic acid/acetic anhydride ratios on the properties of corn starch acetates. Food Chemistry. 2011;126:1662-9.

Soetaredjo et al.

- [17] Elomaa M, Asplund T, Soininen P, Laatikainen R, Peltonen S, Hyvarinen S, et al. Determination of the degree of substitution of acetylated starch by hydrolysis, 'H NMR and TGA/IR. Carbohydrate Polymers. 2004;57:261-7.
- [18] Huang J, Schols HA, Klaver R, Jin Z, Voragen AGJ. Acetyl substitution pattern of amylose and amylopectin populations in cowpea starch modified with acetic anhydride and vinyl acetate. Carbohydrate Polymers. 2007;67:542-50.
- [19] Koroskenyi B, McCarty SP. Microwave-assisted solvent-free or aqueous-based synthesis of biodegradable polymers. Journal of Polymers and the Environment. 2002;10:93-104.
- [20] Singh N, Chawla D, Singh J. Influence of acetic anhydride on physicochemical, morphological and thermal properties of corn and potato starch. Food Chemistry. 2004;86:601-8.
- [21] Singh AV, Nath LK, Manisha G. Synthesis and characterization of highly acetylated sago starch. Starch. 2011;63:523-7.
- [22] Kruger LH, Rutenberg MW. Production and uses of starch acetates. New York: New York Academic Press; 1967.
- [23] Biswas A, Shogren RL, Selling G, Salch J, Willett JL, Buchanan CM. Rapid and environmentally friendly preparation of starch esters. Carbohydrate Polymers. 2008;74:137-41.
- [24] Biswas A, Shogren RL, Willett JL. Solvent-Free Process to Esterify Polysaccharides. Biomacromolecules. 2005;6:1843-5.
- [25] Shogren RL, Biswas A. Preparation of water-soluble and waterswellable starch acetates using microwave heating. Carbohydrate Polymers. 2006;64:16-21.
- [26] Soetaredjo FE, Ismadji S, Huynh LH, Kasim NS, Tran-Thi NY, Ayucitra A, et al. Facile preparation of sago starch esters using full factorial design of experiment. Starch/Starke. 2012:1-9.
- [27] Hu W, Chen S, Xu Q, Wang H. Solvent-free acetylation of bacterial cellulose under moderate conditions. Carbohydrate Polymers. 2011;83:1575-81.
- [28] Biswas A, Selling G, Appell M, Woods KK, Willett JL, Buchanan CM. Iodine catalyzed esterification of cellulose using reduced levels of solvent. Carbohydrate Polymers. 2007;68:555-60.
- [29] Diop CIK, Li HL, Shi J. Impact of the catalytic activity of iodine on the granule morphology, crystalline structure, thermal properties and water solubility of acetylated corn (*Zea mays*) starch synthesized under microwave assistance. Industrial Crops and Products. 2011;33:302-9.
- [30] AOAC. Official method of analysis Crude protein (Kjeldahl) 2000.
- [31] AOAC. Official methods of analysis. Proximate Analysis2000.
- [32] Englyst HN, Cumming JH. Digestion of polysaccharides of potato in the small intestine of man. The American Journal of Clinical Nutrition. 1987;45:423-31.
- [33] Zhang W, Bi J, Yan X, Wang H, Zhu C, Wang J, et al. In vitro measurement of resistant starch of cooked milled rice and physicochemical characteristics affecting its formation. Food Chemistry. 2007;105:462-8.
- [34] Goni I, Garcia-Alonso A, Saura-Calixto F. A starch hydrolysis procedure to estimate glycemic index. Nutrition Research. 1997;17:427-37.
- [35] Wang J, Jin Z, Yuan X. Preparation of resistant starch from starchguar gum extrudates and their properties. Food Chemistry. 2007;101:20-5.
- [36] Goni I, Garcia-Diz L, Manas E, Saura-Calixto F. Analysis of resistant starch: a method for foods and food products. Food Chemistry. 1996;56:445-9.
- [37] Tie AP, Karim AA, Manan DMA. Physicochemical properties of starch in sago palms (*Metroxylon sagu*) at different growth stages. Starch/Starke. 2008;60.
- [38] Li J, Zhang LP, Peng F, Bian J, Yuan TQ, Xu F, et al. Microwave assisted solvent-free acetylation of cellulose with acetic anhydride in the presence of iodine as catalyst. Molecules. 2009;14:3551-66.
- [39] Singh J, Kaur L, McCarty OJ. Factors influencing the physicochemical, morphological, thermal and rheological properties of some chemically modified starches for food applications - A review. Food Hydrocolloids. 2007;21:1-22.
- [40] Atichokudomchai N, Shobsngob S, Varavivit S. Morphological properties of acid-modified tapioca starch. Starch/Starke. 2000;52:283-9.
- [41] Ferrini LMK, Rocha TS, Demiate IM, Franco CML. Effect of acidmethanol treatment on the physicochemical and structural characteristics of cassava and maize starches Starch/Starke. 2008;60:417-25.
- [42] Sorokin AB, Kachkarova-Soronika SL, Donze C, Pinel C, Gallezot P. From native starch to hydrophilic and hydrophobic products: a catalytic approach. Topics in Catalysis. 2004;27:1-4.
- [43] WHO. WHO food additives series no. 5. **1974**.

FS J Engg Res | 2012 | Vol 1 | No 1

www.fonscientia.com/journals/jenggres

THE EFFECT OF REAGENTS AND IODINE CONCENTRATION ON SAGO STARCH ACETYLATION AND IN VITRO DIGESTIBILITY

ORIGINALITY REPORT

	% ARITY INDEX RY SOURCES	3% INTERNET SOURCES	9% PUBLICATIONS	0% STUDENT PAPERS	
1	Felycia E Ismadji. Phytocho pudica L	ahmawati, Debo di Soetaredjo, (" Supercritical (emical Compou inn ", Chemical hications, 2014	Ong Lu Ki, Su O Extraction nds from Mir	ryadi of	%
2	dyuthi.cu	usat.ac.in ^e		1	%
3	Soetared "Solubilit triterper	S., A. Kurniawa djo, A. Ayucitra, cy of azadiracht oid compounds nel in supercrit a, 2012.	and L.K. Ong in and severa s extracted fr	g. al rom neem	%
4	as renew and char	M "Defatted ca vable polymeric racterization", C s, 20120301	material: Isc	lation	%

5	fliphtml5.com Internet Source	1%
6	G. Deepa, Vasudeva Singh, K. Akhilender Naidu. "A comparative study on starch digestibility, glycemic index and resistant starch of pigmented ('Njavara' and 'Jyothi') and a non-pigmented ('IR 64') rice varieties", Journal of Food Science and Technology, 2010 Publication	1 %
7	"Food biopolymers: Structural, functional and nutraceutical properties", Springer Science and Business Media LLC, 2021 Publication	1 %
8	Colussi, Rosana, Shanise Lisie Mello El Halal, Vania Zanella Pinto, Josiane Bartz, Luiz Carlos Gutkoski, Elessandra da Rosa Zavareze, and Alvaro Renato Guerra Dias. "Acetylation of rice starch in an aqueous medium for use in food", LWT - Food Science and Technology, 2015. Publication	1 %
9	Li, Jing, Li-Ping Zhang, Feng Peng, Jing Bian, Tong-Qi Yuan, Feng Xu, and Run-Cang Sun. "Microwave-Assisted Solvent-Free Acetylation of Cellulose with Acetic Anhydride in the Procence of Jodine as a Catalyst" Moleculos	1%

Presence of Iodine as a Catalyst", Molecules, 2009.

Publication

Shiyu Zhang, Qi Li, Yang Zhao, Zhixin Qin, Mingzhu Zheng, Huimin Liu, Jingsheng Liu. "Preparation and characterization of low oil absorption corn starch by ultrasonic combined with freeze–thaw treatment", Food Chemistry: X, 2022

1%

Publication

Exclude quotes	On	Exclude matches	< 1%
Exclude bibliography	On		