

VIEW ARTICLES ISSUES

ABOUT FOR AUTHORS

FOR REFEREES

EDITORIAL BOARD

Chief Editor Son Radu

Malaysia

Editor

Vivian New Chia Yeung Malaysia

Associate Editors

Prem Narayan Paudel Kathmandu University

Nepal

Nasreldin Elhadi University of Dammam Saudi Arabia

Nikos Tzortzakis Cyprus University of Technology

Associate Editors

Borarin Buntong Royal University of Agriculture Cambodia

Dwaipayan Sikdar University of Chittagong Bangladesh

Saisamorn Lumyong Chiang Mai University Assistant Editor Kimberley Rinai Malaysia

Associate Editors

Yoshitsugu Nakaguchi

Ishikawa Prefectural Universi Japan

> Rungsinee Sothornvit Kasetsart University, Thailand

Ekachai Chukeatirote Mae Fah Luang University

https://www.myfoodresearch.com/editorial-board.html

Cyprus

Pin Kar Yong

Forest Research Institute Malaysia (FRIM) Malaysia

Chim Chay

University of Agriculture Cambodia

Le Van Viet Man

Ho Chi Minh City University of Technology Viet Nam

Oscar Herrera-Calderon

Universidad Nacional Mayor de San Marcos Peru

Hasmadi Mamat

University Malaysia Sabah Malaysia

Regiane Ribeiro dos Santos

Federal Rural University of Rio de Janeiro Brazil

Koh Soo Peng

Malaysian Agricultural Research and Development Institute (MARDI) Malaysia

Dinko Hristov Dinko

Trakia University

About the Journal - Food Research Thailand

Hanifah Nuryani Lioe

Bogor Agricultural University Indonesia

Michelle Galindo de Oliveira

Federal University of Pernambuco Brazil

Alper Sener Onzekiz Mart University Turkey

Angelo Maria Giuffrè

Mediterranea University of Reggio Calabria Italy

Javier Garcia-Lomillo University of Burgos Spain

Laura Marcela Zárate Polanco

National University of Colombia-Bogotá Colombia

> Swapan K. Banerjee HPFB Health Canada, Canada

Adel Abu Bakr Abd El-Hamid Shatta Suez Canal University Egypt

Thailand

Saroat Rawdkuen Mae Fah Luang University Thailand

> Giovanna Giacalone Università di Torino Italy

Lorina Acilo Galvez Visavas State University Philippines

Sergio Soto Simental

Universidad Autónoma del Estado de Hidalgo Mexico

Fernando Cebola Lidon

Universidade Nova de Lisbo Portugal

Linda Lim Biaw Leng

Universiti Brunei Darussalar Brunei Darussalam

J.M. Krishanti Jayarukshi Kurr Premarathne

Wayamba University of Sri Lar Sri Lanka

Katherine Ann T. Castillo-Isra

University of the Philippines L Banos Philippines

Steve Flint

Bulgaria

Giuseppe Sortino

University of Palermo Italy

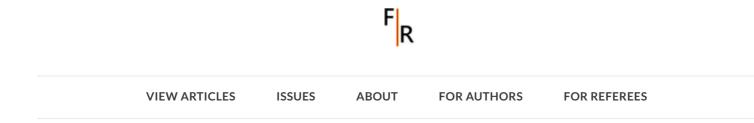
Massey University New Zealand


Iddya Karunsagar

Nitte University India

COPYRIGHT © 2016 - 2023 RYNNYE LYAN RESOURCES

Search





FOOD RESEARCH

Volume 7, Supplementary 1, 2023 International Food Conference 2021

Effects of frozen storage duration on the physicochemical and sensory properties of cassava sticks Trisnawati, C.Y., Sutedja, A.M. and Kaharso, V.C.

Available Online: 27 APRIL 2023 | https://doi.org/10.26656/fr.2017.7(S1).5

The effects of frozen storage duration on the physicochemical and sensory properties of cassava sticks was studied by Trisnawati *et al.*

Re-formulating *Monascus* fermented durian seeds yogurt with strawberry (*Fragaria x ananassa*) puree to enhance its microbiological, physicochemical and organoleptic properties

Kuswardani, I., Yuwono, F., Dharmawan, N.E., Nugerahani, I., Ristiarini, S., Srianta I. and Tewfik, I. Available Online: 27 APRIL 2023 | https://doi.org/10.26656/fr.2017.7(S1).11

Kuswardani *et al.* re-formulated *Monascus* fermented durian seeds yogurt with strawberry (*Fragaria x ananassa*) puree for better enhancement of its microbiological, physicochemical and organoleptic properties.

The effects of tempe protein isolate from non-germinated and germinated soybean on oxidative stress in diabetic rats

Rachmawati, N.A., Astawan, M., Wresdiyati, T. and Yoshari, R.M.

Available Online: 27 APRIL 2023 | https://doi.org/10.26656/fr.2017.7(S1).19

The effects of tempe protein isolate from non-germinated and germinated soybean on oxidative stress in diabetic rats was studied by Rachmawati *et al.*

Galangal and ginger essential oils exerted microbial growth inhibitory activity and preservation potential on tofu Hamad, A., Djalil, A.D. and Hartanti, D.

Available Online: 27 APRIL 2023 | https://doi.org/10.26656/fr.2017.7(S1).7 The microbial growth inhibitory activity on tofu preservation by galangal and ginger essential oils was evaluated by Hamad *et al*.

Omega-3 profiles and chemical substances of chicken meat fed diets containing purslane (*Portulaca oleraceae*) meal rich in omega-3 fats

Kartikasari, L.R., Hertanto, B.S. and Nuhriawangsa, A.M.P. Available Online: 27 APRIL 2023 | https://doi.org/10.26656/fr.2017.7(S1).15 The omega-3 profiles and chemical substances of chicken meat fed diets containing purslane (*Portulaca oleraceae*) meal was evaluated by Kartikasari *et al.*

Antioxidant activity and isoflavone content of overripe Indonesian tempe

Astawan, M., Cahyani, A.P. and Wresdiyati, T.

Available Online: 27 APRIL 2023 | https://doi.org/10.26656/fr.2017.7(S1).16

Astawan et al. evaluated the antioxdiant activity and isoflavone content of overripe Indonesia tempe.

Nutritional, physical, and sensory properties of fish crackers produced from the head of catfish (*Clarias gariepinus*)

Canti, M., Kurniady, F., Hutagalung, R.A. and Prasetya, W.

Available Online: 27 APRIL 2023 | https://doi.org/10.26656/fr.2017.7(S1).17

The nutritional, physical and sensory properties of fish crackers produced from the head of catfish (*Clarias gariepinus*) were studied by Canti *et al.*

Physicochemical and microbiological characteristics of fruit-based kombucha

Zubaidah, E., Cahyadi, A.B., Srianta, I. and Tewfik, I.

Available Online: 27 APRIL 2023 https://doi.org/10.26656/fr.2017.7(S1).8

Zubaidah *et al.* evaluated the physicochemical and microbiological characteristics of fruit-based kombucha.

The production process of tempe protein isolate from germinated soybeans and its potential as an antidiabetic

Yoshari, R.M., Astawan, M., Prangdimurti, E. and Wresdiyati, T.

Available Online: 27 APRIL 2023 | https://doi.org/10.26656/fr.2017.7(S1).23

Yoshari et al. produced tempe protein isolate from germinated soybeans for its antidiabetic potential.

Amylase, protease, and lipase-producing microbes of local origin as potential starter cultures for low-salt *moromi* fermentation

Devanthi, P.V.P., Wardhana, Y.R., Pratiwi, G. and Surjawan.

Available Online: 27 APRIL 2023 | https://doi.org/10.26656/fr.2017.7(S1).22

Devanthi *et al.* studied on the amylase, protease and lipase-producing microbes of local origin as a potential starter cultures for low-salt *moromi* fermentation.

The effect of rising Monascus fermented durian seed concentration on physicochemical and organoleptic properties of meat analog consisted of sweet potato flour and gluten

Srianta, I., Soejanta, B.R., Natanael, J., Ristiarini, S., Nugerahani, I. and Tewfik, I.

Available Online: 27 APRIL 2023 https://doi.org/10.26656/fr.2017.7(S1).4

Srianta *et al.* evaluated the effect of rising Monascus fermented durian seed concentration on physicochemical and organoleptic properties of meat analog consisted of sweet potato flour and gluten.

Starter cultures inoculation procedure changes microbial community structure during low-salt *moromi* fermentation

Pramanda, I.T., Saputro, M.N.B., Naidu, N.C. and Devanthi, P.V.P.

Available Online: 27 APRIL 2023 | https://doi.org/10.26656/fr.2017.7(S1).18

Pramanda *et al.* evaluated the changes in the microbial community structure via the starter cultures inoculation procedure during low-salt *moromi* fermentation.

Potency of pluchea (Pluchea indica Less) leaves to increase functional value of wet noodles: a review

Widyawati, P.S., Darmoatmodjo, L.M.Y.D., Wibisono, D.A.S., Putra, E.W. and Dharma, A.W.

Available Online: 27 APRIL 2023 $\big|$ https://doi.org/10.26656/fr.2017.7(S1).21

Widyawati *et al.* reviewed the potency of pluchea (*Pluchea indica* Less) leaves to increase functional value of wet noodles.

Efficacy of soy biopeptide on serum iron, serum ferritin and hemoglobin levels of adolescent girls in Pandeglang district in Indonesia

Laily, N., Aji, G.K., Sukarti, I., Susanti, I., Illaningtyas, F. and Pranamuda, H.

Available Online: 27 APRIL 2023 | https://doi.org/10.26656/fr.2017.7(S1).20

The efficacy of soy biopeptide on serum iron, serum ferritin and hemoglobin levels of adolescent girls in Pandeglang district, Indonesia was evaluated by Laily *et al*.

Hypocholesterolemic effects of noodles prepared from sago, sorghum and mung bean flours in hyperglycemic rats

Wahjuningsih, S.B. and Azkia, M.N.

Available Online: 20 MAY 2023 | https://doi.org/10.26656/fr.2017.7(S1).25

The hypocholesterolemic effects of noodles prepared from sago, sorghum and mung bean flours in hyperglycemic rats was studied by Wahjuningsih and Azkia.

Mold characterization in "RAPRIMA" tempeh yeast from LIPI and over-fermented *Koro Pedang* (Jack Beans) tempeh

Yarlina, V.P., Nabilah, F., Djali, M., Andoyo, R. and Lani, M.N. Available Online: 20 MAY 2023 | https://doi.org/10.26656/fr.2017.7(S1).27 Yarlina *et al.* characterized mold in "RAPRIMA" tempeh yeast from LIPI and over-fermented *Koro Pedang* (Jack beans) tempeh.

Optimization of temperature and reaction influence on ultrasound-modified sweet potato starch Ulfa, G.M., Putri, W.D.R., Fibrianto, K. and Widjanarko, S.B.

Available Online: 20 MAY 2023 | https://doi.org/10.26656/fr.2017.7(S1).12

Ulfa *et al.* optimized the temperature and reaction influence on ultrasound-modified sweet potato starch.

3-hydroxy-3-methylglutaryl-coenzyme A (HMG-CoA) reductase inhibitory activity of Indonesian *Cajanus cajan* leaves and *Zingiber officinale* extracts

Wresdiyati, T., Papilaya, M.C., Laila, S.R., Darawati, M., Sadiah, S. and Astawan, M.

Available Online: 10 JUNE 2023 | https://doi.org/10.26656/fr.2017.7(S1).26

Wresdiyati *et al.* evaluated the 3-hydroxy-3-methylglutaryl-coenzyme A (HMG-CoA) reductase inhibitory activity of the extracts of the Indonesian *Cajanus cajan* leaves and *Zingiber officinale*.

Identification of lactic acid bacteria isolated from ethnic fermented bamboo shoot "*Lemea*" in Bengkulu, Indonesia

Okfrianti, Y., Herison, C., Fahrurrozi and Budiyanto

Available Online: 10 JUNE 2023 | https://doi.org/10.26656/fr.2017.7(S1).29

Okfrianti *et al.* identified and isolated lactic acid bacteria from ethnic fermented bamboo shoot "*Lemea*" in Bengkulu, Indonesia.

Effect of rice bran and spent soymilk on the dough rheological properties and quality of bread Wang, C.C.R., Nugrahedi, P.Y. and Johan, Y.

Available Online: 2 JULY 2023 | https://doi.org/10.26656/fr.2017.7(S1).30

The effect of rice bran and spent soymilk on the dough rheological properties and quality of bread was studied by Wang *et al.*

Red kidney bean (*Phaseolus vulgaris* L.) instant porridge: effect of isomalto-oligosaccharides and Fibercreme as sucrose replacement on lipid profile improvement in hypercholesterol-induced rats Marsono, Y., Putri, R.G., Gunawan, H. and Indrawanto, R.

Available Online: 2 JULY 2023 | https://doi.org/10.26656/fr.2017.7(S1).24

Marsono *et al.* developed red kidney bead (*Phaseolus vulgaris* L.) instant porridge and studied the effect of isomalto-oligosaccharides and Fibercreme as sucrose replacement in hypercholesterol-induced rats.

Effect of using different clarifying agents and temperature on physicochemical and sensory properties of sweet sorghum syrup extract

Harlen, W.C. and Ristiarini, S.

Available Online: 2 JULY 2023 | https://doi.org/10.26656/fr.2017.7(S1).28

The effect of using different clarifying agents and temperature on physicochemical and sensory properties of sweet sorghum syrup extract was studied by Harlen and Ristiarini.

Synergistic effect of kappa-carrageenan and konjac flour in enhancing physicochemical and organoleptic properties of wheat-based edible straw

Jati, I.R.A.P., Natasha, L., Nugraha, D.T., Virly and Setijawaty, E.

Available Online: 2 JULY 2023 | https://doi.org/10.26656/fr.2017.7(S1).35

Jati *et al.* evaluated the synergistic effect of kappa carrageenan and konjac flour in enhancing physicochemical and organoleptic properties of wheat-based edible straw.

The food industry supply chain in the light of COVID-19: the constraint and development of measures to ensure food safety and quality control

Nanfack, D.C.V., Kaharso, V.C., Hlaing, K.S.S., Phaviphu, K., Sun, J., Ji, J. and Sun, X. Available Online: 19 JULY 2023 | https://doi.org/10.26656/fr.2017.7(S1).34 Nanfack *et al.* reviewed the food industry supply chain in the light of COVID-19.

Effect of bee pollen on the characteristic of bread incorporated with *Monascus*-fermented durian seeds and rice bran

Goberto, M.A., Trisnawati, C.Y., Nugerahani, I., Srianta, I. and Marsono, Y.

Available Online: 19 JULY 2023 https://doi.org/10.26656/fr.2017.7(S1).36

The effect of bee pollen on the characteristic of bread incorporated with *Monascus*-fermented durian seeds and rice bran was studied by Goberto *et al.*

Effect of addition of texturizer on the proximate content and texture properties of geblek, a cassava starch-based traditional food from Indonesia

Ratnaningsih, N., Sugati, D., Handayani, T.H.W., Handayani, S. and Devi, M.K.

Available Online: 19 JULY 2023 | https://doi.org/10.26656/fr.2017.7(S1).33

Ratnaningsih *et al.* studied on the effect of addition of texturizer on the proximate content and texture properties of geblek, a cassava starch-based Indonesian traditional food.

Evaluation of hypoglycaemic potency in tempe with soybean germination process and extended fermentation time

Abdurrasyid, Z., Astawan, M., Lioe, H.N. and Wresdiyati, T.

Available Online: 19 JULY 2023 | https://doi.org/10.26656/fr.2017.7(S1).32

The evaluation of hypoglycaemic potency in tempe with soybean germination process and extended fermentation time was studied by Abdurrasyid *et al.*

Quality of purula (rice seasoning for anemia from soy protein hydrolysate and seaweed) during pilot plant scale development using drum drying process

Kahfi, J., Laily, N., Pangestu, A., Muhammaludin, and Rachman, D.

Available Online: 19 JULY 2023 | https://doi.org/10.26656/fr.2017.7(S1).14

Kahfi *et al.* evaluated the quality of purula during pilot plant scale development using drum drying process.

In silico anticholesterol of Monacolin from Monascus sp. on HMG-CoA protein receptor

Singgih, M., Kurniati, N.F., Permana, B., Amelia, D.R. and Yuliana, A.

Available Online: 19 JULY 2023 | https://doi.org/10.26656/fr.2017.7(S1).1

Singgih *et al.* conducted an in silico study on the anticholesteol of Monacolin from *Monascus* sp. on HMG-CoA protein receptor.

Application of ultrasound in germinated soybean tempe protein concentrate production with various types of solvents

Prayudani, A.P.G., Winarsih, W., Subarna, Syamsir, E. and Astawan, M.

Available Online: 19 JULY 2023 | https://doi.org/10.26656/fr.2017.7(S1).2

Prayudani *et al.* applied ultrasound to extract and produce protein concentrate from germinated soybean tempe using various types of solvents.

Flavonoid and main aroma-active compounds identification of Taiwan Citrus depressa Hayata's peels

Saputri, D.S., Yanti, S., Lin, H-Y., Agrawal, D.C. and Chien, W-J. Available Online: 15 AUGUST 2023 | https://doi.org/10.26656/fr.2017.7(S1).38 Saputri *et al.* identified flavonoid and main aroma-active compounds extracted from Taiwan Citrus depressa Hayata's peels. Antioxidant activities and physical properties of milk chocolate enriched with plant-based functional ingredients

Muhammad, D.R.A., Zulfa, F., Purnomo, D., Widiatmoko, C. and Fibri, D.L.N. Available Online: 15 AUGUST 2023 | https://doi.org/10.26656/fr.2017.7(S1).6 The antioxidant activities and physical properties of milk chocolate enriched with plant-based functional ingredients were studied by Muhammad *et al*.

Isolation and identification of gastric acid-tolerant yeast from tapai

Wahyuni, I., Subagio, A., Nurhayati, N. and Purwandari, U. Available Online: 15 AUGUST 2023 | https://doi.org/10.26656/fr.2017.7(S1).13 Wahyuni *et al.* isolated and identified gastric acid-tolerant yeast from tapai.

The differences in the results of haemoglobin level examinations in female adolescents using digital and automated hematology analyzer methods

Illaningtyas, F., Laily, N., Sukarti, I. and Widarsih, W.

Available Online: 10 SEPTEMBER 2023 https://doi.org/10.26656/fr.2017.7(S1).10

Illaningtyas *et al.* evaluated the differences in the results of haemoglobin level examinations in female adolescents using digital and automated hematology analyzer methods.

The isolation and characterization of indigenous microbes with probiotic potential from gatotan

Nurhayati, N., Subagio, A., Purwandari, U. and Zamzami, F.Y.

Available Online: 10 SEPTEMBER 2023 | https://doi.org/10.26656/fr.2017.7(S1).9

Nurhayati *et al.* isolated and characterized the indigenous microbes with probiotic potential from gatotan.

VOL. 7 | ISSUE 4

COPYRIGHT © 2016 - 2023 RYNNYE LYAN RESOURCES

The effect of rising Monascus fermented durian seed concentration on physicochemical and organoleptic properties of meat analog consisted of sweet potato flour and gluten

¹Srianta, I., ¹Soejanta, B.R., ¹Natanael, J., ^{1,*}Ristiarini, S., ¹Nugerahani, I. and ²Tewfik, I.

¹Faculty of Agricultural Technology, Widya Mandala Surabaya Catholic University, Jl. Dinoyo 42, Surabaya 62825, Indonesia

²School of Life Sciences, University of Westminster, 115 New Cavendish Street, London, W1W 6UW, UK

Article history:

Received: 5 February 2022 Received in revised form: 26 March 2022 Accepted: 18 October 2022 Available Online: 27 April 2023

Keywords:

Monascus fermented durian seed, Meat analog, Sweet potato flour, Gluten, Food processing

DOI: https://doi.org/10.26656/fr.2017.7(S1).4

Abstract

Meat analog (MA) is an innovative, versatile food product that has a texture, colour, and flavor which resembles beef but made from vegetable ingredients. MA can be prepared by combining the flour of sweet potato with gluten. To enhance the colour of MA, some colouring agents are recommended such as Monascus Fermented Durian Seed (MFDS). This study aimed to evaluate the effect of MFDS on the physicochemical and organoleptic properties of meat analog consisting of sweet potato flour and gluten. The experimental design employed a Randomized Complete Block Design (RCBD) with one factor, namely the concentration of MFDS which consist of five levels (0%, 0.2%, 0.4%, 0.6%, and 0.8%) each replicated five times. Findings revealed that MFDS had a significant effect on colour objectively and organoleptic properties (colour preference, taste, texture), but did not have any significant effect on moisture content and texture (hardness, cohesiveness, springiness). The higher the concentration MFDS, the higher redness, colour preference, and texture preference of meat analog. Based on performed organoleptic tests, the best treatment was the addition of 0.6% MFDS which produces meat analog with moisture content of 48.01%; lightness 54.4; redness 7.4; yellowness 13.9; chroma 15.3; ^ohue 63.4; hardness 1992.688 g; cohesiveness 0.696; springiness 0.941; and water activity (a_w) 0.946.

1. Introduction

Meat analog is a food product that has a texture, colour, aroma, and taste that resembles red animal meat like beef, but is made from vegetable ingredients. According to Egbert and Borders (2006), the compositions of meat analog are water (50-80%), textured vegetable protein (10-25%), non-textured vegetable protein (4-20%), flavoring (3-10%), fats or oils (0-15%), binders (1-5%), and colouring agents (0-0.5%). Some literature reported that meat analogs can be made from button mushrooms (Ahirwar *et al.*, 2015), red bean protein curd and winged bean flour (Nurhartadi *et al.*, 2014), as well as soy flour and gluten (Putri, 2019).

According to Puspita (2014) study, meat analog was made from sweet potato flour and gluten with the proportion of gluten to sweet potato flour being 80:20. Gluten acts as a texture-forming and protein source and the addition of sweet potato flour is used as a source of fibre. The meat analog processing undergoes several stages, such as mixing dry ingredients, kneading with the addition of mushroom broth solution, freezing, thawing, twisting, and boiling (Puspita, 2014). The characteristics of the resulting meat is a chewy texture and gray-brown colour.

Due to the gray-brown colour of meat analog, it is necessary to use dyes to improve its colour. Commonly used dyes are caramel colours, malt extract, Federal Food, Drug, and Cosmetic Act (FD&C) colours (Egbert and Borders, 2006), and annatto and beetroot (Galanakis, 2019). One of the natural dyes that is used in this processing is Monascus Fermented Durian Seeds (MFDS).

Angkak is rice fermented with the fungus *Monascus purpureus* which produces colour pigments as secondary metabolites. During the fermentation process, six colour pigments are produced, namely *monascin* and *ankaflavin* which are yellow, *rubropunctatin* and *monascorubin* which are orange, *rubropunctamine* and *monascorubramine* which are red (Srianta *et al.*, 2014). The high carbohydrate composition of durian seeds (33.68%) is utilized by the fungus *M. purpureus* as a carbon source (Puspitadewi *et al.*, 2016). Srianta (2020)

FOOD

RESEARCH

FULL PAPER

successfully extracted and identified several has pigments from MFDS, which were monascin, ankaflavin, rubropunctation, monascorubin, monascobramine, rubropunctamine, xanthomonascin A., xanthomonascin *B*., monascopyridine A., monascopyridine B. and yellow II (Srianta, 2020).

In this study, the concentrations of MFDS used were 0%, 0.2%, 0.4%, 0.6% and 0.8%. The determination of this concentration was based on Egbert and Border (2006) that at a concentration of 0.2% and 0.4%, the subjective colour appearance was not seen, thus the study was carried out to a concentration of up to 0.8%. Therefore, this study aimed to appraise the effect of MFDS at various concentration on the physicochemical and organoleptic properties of meat analog sweet potatogluten.

2. Materials and methods

2.1 Materials

The ingredients used in the meat analog process were MFDS, mineral water, gluten flour from a food chemical shop containing 82.5% protein (N x 6.25), 1.2% fat, 7.1% water, and 0.6% ash, sweet potato flour from a local farm (Malang, Indonesia), and mushroom seasoning powder (Herring) which contains 6.7% powdered shitake mushroom and other ingredients, including salts, MSG, starch, sugar, vegetable protein hydrolysate, and yeast extract. The meat was made by gluten flour and sweet potato flour (4:1) mixed with MFDS in 5 concentration levels (0%, 0.2%, 0.4%, 0.6%, 0.8%), and blended with 1:1 mushroom broth 13% (w/v). All the ingredients were mixed manually with hands until they became viscoelastic dough and then, freeze at -18°C for 18 hrs. The dough was thawed for 1 hr and boiled at 100°C for 15 mins. The meat analog was cut into the size of $7 \times 4 \times 2$ cm for the analysis.

2.2 Microorganism preparation

Monascus purpureus M9 culture was used in the fermentation. It was routinely cultured on Potato Dextrose Agar (PDA) slant and preserved at 4°C. The starter culture was prepared by inoculating 7 loops of the culture scrabbed from the PDA slant, then incubated at 30° C for 10 days in an incubator (WTC-Binder). The starter culture was used for the durian fermentation.

2.3 Monascus fermented durian seed preparation

Durian seeds (Petruk variant) were obtained from the durian processing home industry. Durian seeds were boiled in a $Ca(OH)_2$ solution of 5% (w/v) for 10 mins to remove the mucus. After the seed coat was peeled off, the seeds were cut into a smaller size. Fifty grams of

small size durian seed was transferred into a 250 mL Erlenmeyer, mixed thoroughly, and sterilized at 121°C for 15 mins. The durian seeds were left to cool at room temperature before being inoculated with the starter. The Erlenmeyer containing the durian seeds were incubated at 30°C for 14 days in static condition with manual shaking daily. MFDS were dried in an oven at 45°C for 24 hrs and ground into a fine powder.

2.4 Analysis methods

2.4.1 Moisture content properties

The analysis of moisture content of meat analog was carried out using the thermogravimetric method (AOAC, 1990). The wet sample of 0.5 g was dried at the temperature of 105°C for 3 hrs and followed by weighing every 30 mins until a constant weight was obtained. The test was conducted in triplicates. Moisture content was reported as:

 $\label{eq:Moisture Content} \text{Moisture Content} \left(\%\right) = \frac{W_{sample}(g) - W_{dried \; sample}\left(g\right)}{W_{sample}(g)} \times 100\%$

2.4.2 Testing colour properties

Colour testing on meat analog was carried out using a CR-20 colour reader (Konika Minolta Business Technologies Inc., Langengagen/Hannover, Germany). The results were expressed as L (lightness; 0 = black, 100 = white), a* (-a = greenness, +a = redness), b* (-b = blueness, +b = yellowness), C (chroma; 1-100), and °h (hue; 0° - 360°). The wet sample (size: 7×4×2 cm) was prepared inside the transparent plastic and measured with colour reader. The test was conducted in triplicates.

2.4.3 Testing textural properties

The wet sample (size: $7 \times 4 \times 2$ cm per piece) was prepared before measuring textural properties. Texture Profile Analyzer (TPA) proceeded with a texture analyzer (TA-XT Plus, Stable Micro System, Surrey, UK) using a 35 mm diameter cylinder probe. The pretest speed of 2 mm/s, the test speed of 1.5 mm/s, the post -test speed of 5 mm/s, distance target 10 mm, time 3 seconds, and the trigger force of 20 g were set up as texture analysis conditions. The calculation of hardness, springiness, and cohesiveness, were expressed according to the method of Ikhlas *et al.* (2011). The results averaged from 5 measurements.

2.4.4 Testing sensory evaluation

Sensory evaluation was carried out using the hedonic test (preferred test). The wet sample (size: $7 \times 4 \times 2$ cm) was cut into eight pieces and fried at 150° C for 1.5 mins. Sensory evaluation was performed using fifty untrained panelists comprising of undergraduate students from Faculty of Agricultural Technology, Widya Mandala

	meat analog with the				
MFDS (%)	L	a*	b*	С	Hue (°)
0	60.3 ± 0.4^{d}	2.5 ± 0.3^{a}	$17.5\pm0.2^{\circ}$	$17.3 \pm 0.5^{\circ}$	81.6±0.7 ^e
0.2	$57.4 \pm 0.5^{\circ}$	4.3 ± 0.3^{b}	15.3 ± 0.2^{b}	16.2 ± 0.5^{b}	$74.5{\pm}1.0^{d}$
0.4	54.9 ± 0.6^{b}	$6.0{\pm}0.5^{\circ}$	15.1 ± 0.3^{b}	15.9 ± 0.6^{ab}	$68.9{\pm}0.9^{\circ}$
0.6	$54.4{\pm}0.4^{b}$	$7.3{\pm}0.5^{d}$	13.9 ± 0.4^{a}	$15.3{\pm}0.7^{a}$	$63.4{\pm}0.7^{b}$
0.8	53.1 ± 0.6^{a}	$8.5{\pm}0.4^{e}$	$13.7{\pm}0.4^{a}$	16.1 ± 0.5^{b}	$59.3{\pm}0.9^{a}$

Table 1. Colour of meat analog with the addition of MFDS

Values are presented as mean \pm SD. Values with different superscript within the same column are significantly different (p<0.05).

Surabaya Catholic University, Surabaya, Indonesia. The panelists were asked to evaluate for colour, texture, and taste of meat analog MFDS. The scaled used were from 1 to 7 where 1 for very dislike to 7 for very like.

2.4.5 Assessing water activity

A water activity meter (Rotronic) was used to measure the water activity (a_w) of the wet sample of meat analog MFDS. Triplication of the reading was determined.

2.5 Statistical analysis tests

The experiments were analyzed using IBM SPSS Statistics 19 (IBM, Armonk, NY, USA). The data were analyzed using the analysis of variance (ANOVA) program. The confidence level was 95%. The mean comparison was performed using Duncan's multiple range tests. Differences in each treatment were considered significant at p<0.05.

3. Results and discussion

3.1 Moisture content

Water was one of the components that could affect the texture, appearance, taste, and shelf life of the product. The moisture content of meat analog with the addition of MFDS ranged between 48.01-49.47% (Figure 1). The moisture content of meat analog approached the moisture content of beef which is 35-73%. MFDS contained gums that could bind with water and affect the moisture content of meat analogs. Based on statistical tests, the concentration of MFDS had no significant effect on the moisture content of meat analog. This can be explained based on the low concentrations of MFDS. There was also evidenced in Liu *et al.* (2010), where beef sausage with the addition of 1.5% angkak did not show a significant difference in moisture content.

3.2 Enhanced colour properties

The colour was one of the factors of consumer acceptance of food products. Meat analog with the addition of MFDS was expected to have a colour that resembles animal meat, especially beef. Based on the results of the studies, the lightness value was obtained between 53.1 - 60.3; redness value between 2.5 - 8.5; yellowness value between 13.7 - 17.5; chroma value

between 15.3 - 17.3; and hue value between 59.3 - 81.6(Table 1). ANOVA tests showed that, the concentration of MFDS has significant effects on the values of lightness, redness, yellowness, chroma, and hue of meat analog. The lightness value of the meat analog decreased with the addition of MFDS concentration. The decrease in the value of L due to the MFDS used has a dark red colour. Hence, the higher MFDS concentration produced the darker meat analog. Instead of the lightness value, the redness value of the meat analog would increase as the intensity of the red colour produced would be higher and the yellowness value would decrease because the yellow colour was covered by red. The red colour came from the red pigment found in MFDS, namely rubropunctamine and monascorubramine (Puspitadewi et al., 2016). There were other red pigments, such as Nglucosylrubropunctamine, N-glutarylrubropunctamine, and *N-glutarylmonascorubramine* and Nglucosylmonascorubramine (Feng et al., 2012). Notwithstanding, the MFDS used in the meat analog has a high level of redness which is 16.4 while yellowness was 6.2. The colour specification of MFDS that was used in meat analog production is demonstrated in Table 2. The chroma value represented the colour intensity of the product from low to high. The chroma value of analog meat decreased with the increase of MFDS concentration. The chroma value of the meat analog was close to the chroma value of the MFDS used in the meat analog. The degree of hue indicated the colour of the product that could give different colours to another. Meat analog with the addition of MFDS was in the yellow-red colour category. The addition of higher MFDS concentration will produce analog meat with a lower hue

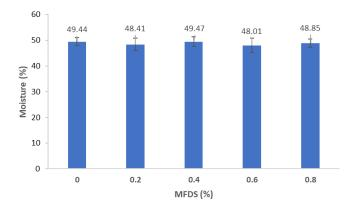


Figure 1. Moisture content of meat analog with the addition of MFDS

93

FULL PAPER

value because of the red colour of the MFDS. The lower hue value will indicate that the product belongs to the red colour category, and with a higher hue value, the product will be categorized under yellow colour.

1	
Parameter	Value
Lightness	50.3
Redness	16.4
Yellowness	6.2
Chroma	17.5
Hue	20.7

3.3 Texture properties

Based on ANOVA testing, meat analog with the addition of MFDS had no significant effect on the hardness, cohesiveness, and springiness values (Table 3). Hardness was the force required for a material to deform. The addition of MFDS caused an increase in hardness. It was due to the presence of gum in MFDS which effects the hardness level of meat analog. However, the resulting hardness level was not significantly different between treatments. Cohesiveness was the products' ability to resist deformation. The higher the cohesiveness value, the more compact the product is. The cohesiveness value of meat analog was influenced by the gum content in MFDS. Gum has hydrophilic molecules that combine with water to form a gel (Maryoto, 2008) thereof could keep meat analog from deforming. Springiness is the ability of a material to return to its original shape after being stressed. The springiness of meat analog was determined by the elasticity of the structure upon gluten formation. Gluten plays a role in forming the structural matrix of meat analog. A few concentrations of MFDS would not affect the springiness of meat analog.

3.4 Sensory evaluation

Sensory analysis was conducted to determine the level of consumer preference for the analog meat products served. The most preferrable meat analog taste is the control or without the addition of MFDS. With an increase in the addition of durian seeds, the panelist's preference score decreases (Table 4). The low score of taste preference was caused by the aftertaste of MFDS which most panelists did not like. The most likely colour preference was the addition of 0.6% MFDS. The colour of the meat analog was subjectively red-brown caused by the colour pigments in the durian seeds, rubropunctamin and monascorubramin (Puspitadewi et al., 2016). At the 0.8% concentration of MFDS, the score of colour preference decreased. This is due to the dark red colour of the durian seed. The highest texture preference was the addition of 0.6% MFDS. It was due to the gum content in the durian seeds that could form a gel. This caused the meat analog to be more chewy, smooth, and moist. In the treatment with the addition of 0.8% MFDS, the score of texture preference decreased compared to the addition of 0.6% MFDS which was due to the higher gum content resulting in a softer meat analog and less preferred by the panelists. It was an objective analysis on the springiness texture parameter, where the addition of 0.6% MFDS meat analog has the highest springiness value but with the addition of 0.8% MFDS concentration, the springiness value decreases.

3.5 Water activity

The best experiment from the sensory evaluation results for meat analog was the addition of 0.6% MFDS, which was further analyzed for water activity (a_w). Based on the test results, the water activity (a_w) of meat analog with the addition of 0.6% MFDS was 0.946. The water activity of meat analog with the addition of MFDS matches the water activity of beef, which was 0.98-0.99 (Lewicki et al., 2014). The water activity of the product was quite high, especially at 0.93-0.98. It was susceptible to being grown by gram-positive bacteria and mycotoxin -producing fungi (Naufalin, 2018). According to Merrick (2004), the expected water activity in food products for both humans and animals derived from texturized protein product (TPP) which has water activity <0.8 to prevent spoilage microbial activity. Therefore, to preserve meat analogs and extend the shelf life, meat analogs can be

MFDS (%)	Hardness	Cohesiveness	Springiness
0	1596.549±149.755	0.712±0.022	0.892±0.079
0.2	1803.899 ± 400.717	0.683 ± 0.016	0.900 ± 0.107
0.4	1556.075 ± 288.020	0.720 ± 0.013	0.855±0.120
0.6	1992.688±446.860	0.696 ± 0.023	0.941±0.123
0.8	1743.507±368.025	$0.693 {\pm} 0.028$	$0.844{\pm}0.087$
1. 1. 0		de addition af MEDC	
le 4. Sensory eval MFDS (%)	uation of meat analog with Taste	the addition of MFDS Colour	Texture
			Texture 3.74±1.40 ^a
MFDS (%)	Taste	Colour	
MFDS (%) 0	Taste 5.40±1.47 ^c	Colour 2.96±1.38ª	$3.74{\pm}1.40^{a}$
MFDS (%) 0 0.2	Taste 5.40±1.47° 5.28±1.20°	Colour 2.96±1.38 ^a 3.98±1.32 ^b	$\begin{array}{r} 3.74{\pm}1.40^{a} \\ 3.76{\pm}1.46^{a} \end{array}$

Table 3. Texture of meat analog with the addition of MFDS

Values are presented as mean±SD. Values with different superscript within the same column are significantly different (p<0.05).

stored in the freezer or frozen to reduce the water activity.

4. Conclusion

The concentration of MFDS significantly affected the lightness, yellowness, redness, chroma, ^ohue values, colour preference, taste preference, and texture preference but did not significantly affect moisture content, hardness, cohesiveness and springiness of meat analog based sweet potato flour-gluten. This optimization experiment highlighted that the best treatment of meat analog is the one with the addition 0.6% MFDS and has an a_w value of 0.946.

Conflict of interest

The authors declare no conflict of interest.

Acknowledgments

Thanks to Widya Mandala Surabaya Catholic University and Direktorat Riset dan Pengabdian Masyarakat Deputi Bidang Penguatan Riset dan Pengembangan Kementerian Riset dan Teknologi/ Badan Riset dan Inovasi Nasional for financial support to this research work with contract number: 150F/WM01.5/ N/2021.

References

- Ahirwar, R., Jayathilakan, K., Reddy, K.J., Pandey, M.C. and Batra, H.V. (2015). Development of mushroom and wheat gluten based meat analogue by using response surface methodology. *International Journal* of Advance Research, 3(1), 923-930.
- AOAC (Association of Analytical Chemists.). (1990). Official Methods of Analysis. 13th ed. Washington DC, USA: AOAC.
- Egbert, R. and Borders, C. (2006). Achieving success with meat analogs. *Journal of Food Technology*, 60, 28-34.
- Feng, Y., Shao, Y. and Chen, F. (2012). Monascus pigments. *Applied Microbiology Biotechnology*, 96, 1421-1440. https://doi.org/10.1007/s00253-012-4504 -3
- Galanakis, C.M. (2009). Sustainable Meat Production and Processing. Elsevier E-Book.
- Ikhlas, B., Huda, N. and Noryati, I. (2011). Chemical composition and physicochemical properties of meatballs prepared from mechanically deboned quail meat using various types of flour. *International Journal of Poultry Science*, 10(1), 30-37. https:// doi.org/10.3923/ijps.2011.30.37
- Lewicki, P.P., Arboix, J.A., Boto, P.G., Beringues, J.C. and Moreno, I.M. (2014). Drying. Dikeman, M. and

Devine, C. (Eds). Encyclopedia of Meat Science. 2nd ed., p. 471 - 472. Reference Module in Food Science. Elsevier E-Book. https://doi.org/10.1016/ B978-0-12-384731-7.00234-8

- Liu, D.C., Wu, S.W. and Tan, F.J. (2010). Effects of addition of anka rice on the qualities of low-nitrite Chinese sausage. *Food Chemistry*, 118, 245-250. https://doi.org/10.1016/j.foodchem.2009.04.114
- Maryoto, A. (2008). Manfaat Serat Bagi Tubuh. Semarang, Indonesia: Penerbit Alprin. [In Bahasa Indonesia].
- Merrick, R. (2004). Shelf Stable Meat Analogues Comprising Glycerol and Glucose. WO 2004/016097A1. Geneva, Switzerland: World Intellectual Property Organization (WIPO).
- Naufalin, R. (2018). Mikrobiologi Pangan, p. 93-99. Yogyakarta, Indonesia: Plantaxia. [In Bahasa Indonesia]
- Nurhartadi, E., Anam, C., Ishartani, D., Parnanto, N.H., Laily, R.A. and Suminar, N. (2014). Meat analog dari protein curd kacang merah (*Phaseolus vulgaris* L) dengan tepung biji kecipir (*Psophocarpus* tetragonolobus) sebagai bahan pengisi: sifat fisikokimia. Jurnal Reknologi Hasil Pertanian, 7(1), 12-19. https://doi.org/10.20961/jthp.v0i0.12908 [In Bahasa Indonesia]
- Puspita, P.G. (2014). Daya Terima Konsumen dan Kandungan Gizi Daging Analog Berbasis Tepung Gluten dan Tepung Ubi Jalar yang Difortifikasi Zat Besi. Indonesia: Institut Pertanian Bogor, BSc. Thesis. [In Bahasa Indonesia].
- Puspitadewi, S.R.D., Srianta, I. and Kusumawati, N. (2016). Pola produksi pigmen monascus oleh *Monascus sp.* KJR2 pada media biji durian varietas petruk melalui fermentasi padat. *Journal of Food Technology and Nutrition*, 15(1), 36-42. [In Bahasa Indonesia]
- Putri, R.P. (2019). Pembuatan Daging Analog Berbahan Baku Tepung Kedelai Lokal Unggul (Varietas Anjasmoro) dengan Variasi Penambahan Gluten dan Isolat Protein Kedelai. Indonesia: Jember University, BSc. Thesis. [In Bahasa Indonesia]
- Srianta, I., Ristiarini and Nugerahani, I. (2020).
 Separation and analysis of monascus yellow pigment produced on durian seed substrate. *Food Research*, 4 (4), 1135-1139. https://doi.org/10.26656/fr.2017.4 (4).020
- Srianta, I., Ristiarini, S., Nugerahani, I., Sen, S.K., Zhang, B.B., Xu, G.R. and Blanc, P.J. (2014). Recent research and development of *Monascus purpureus* fermentation product. *International Food Research Journal*, 21(1), 1-12.